Percentage of cell phone internet users who use their phones exclusively or mostly to go online

(2014 data is extrapolated with Excel from 2010-2013 data)

Sources:

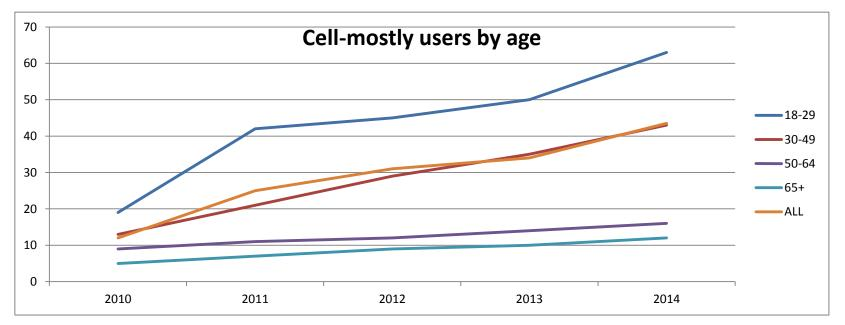
http://www.pewinternet.org/2010/07/07/part-one-the-current-state-of-wireless-internet-use/

http://www.pewinternet.org/2011/07/11/smartphones-as-an-internet-appliance/

http://www.pewinternet.org/2012/06/26/main-findings-9/

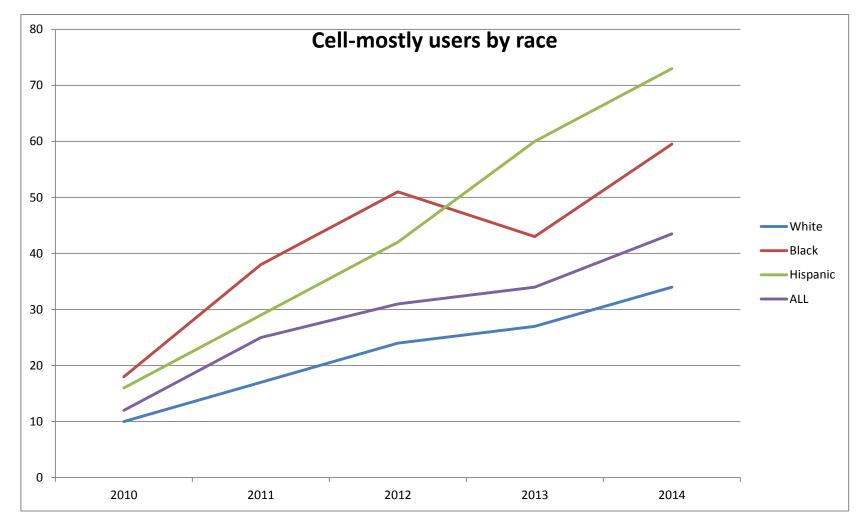
http://www.pewinternet.org/2013/09/16/main-findings-2/

By age	2010	2011	2012	2013	2014
18-29	19	42	45	50	63
30-49	13	21	29	35	43
50+		10	11		
50-64	9	11	12	14	16
65+	5	7	9	10	12
ALL	12	25	31	34	43.5



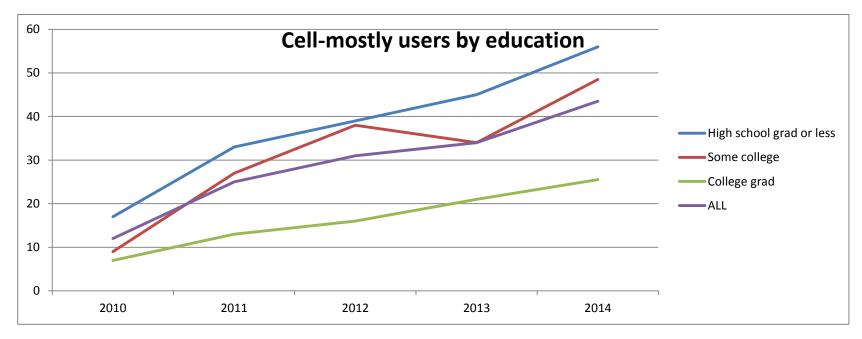
By race 2010 2011 2012 2013 2014

White	10	17	24	27	34
Black	18	38	51	43	59.5
Hispanic	16	29	42	60	73
ALL	12	25	31	34	43.5



By education 2010 2011 2012 2013 2014

High school grad or less	17	33	39	45	56
Some college	9	27	38	34	48.5
College grad	7	13	16	21	25.5
ALL	12	25	31	34	43.5



By annual household income 2010 2011 2012 2013 2014

Less than \$30k	17	40	43	45	58
\$30k to \$50k	12	29	36	39	51
\$50k to \$75k	10	18	24	30	37
\$50+		17			
\$75k+	8	16	21	27	33.5
All	12	25	31	34	43.5

